

# Sweden 2 – O Australia

Play-off for third place – Match 63 19 August 2023 18:00 Kick Off Lang Park

## POST MATCH SUMMARY REPORT



## Sweden

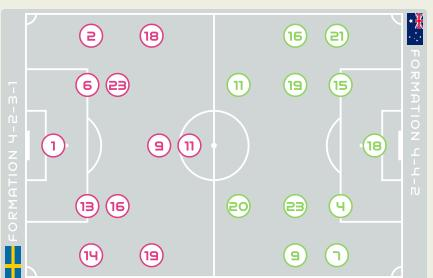
#### STARTING

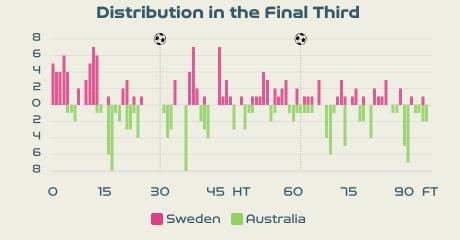
GK MUSOVIC Zecira  $(\overset{\circ}{\otimes})$  $\bigcirc$ ANDERSSON Jonna 2 DF  $\bigcirc$ DF ERIKSSON Magdalena 6  $\bigcirc$ 9 MF ASLLANI Kosovare (C) (0) 62' (**+** 67') FW BLACKSTENIUS Stina 4 61'  $\bigcirc$ 11  $\bigcirc$ DF ILESTEDT Amanda 13  $\bigcirc$ DF BJORN Nathalie 14 ANGELDAL Filippa  $\otimes$ 16 MF ROLFO Fridolina 😔 30'  $\bigcirc$ 18 MF  $\bigcirc$ KANERYD Johanna 🛛 🖊 89' 19 MF  $\bigcirc$ MF RUBENSSON Elin 88' 23

#### SUBSTITUTES

GK FALK Jennifer  $\otimes$ 12 C 21 **GK ENBLOM Tove** 6 SEMBRANT Linda 🔒 89' З DF  $\bigcirc$ DF LENNARTSSON Stina Ч  $\bigcirc$ DF SANDBERG Anna 5  $\bigcirc$ FW JANOGY Madelen ר FW HURTIG Lina 🕇 67' 94'  $\bigcirc$ 8  $\bigcirc$ FW JAKOBSSON Sofia 10  $\bigcirc$ FW BLOMQVIST Rebecka 15 רס 🕇 🛉 MF SEGER Caroline  $\bigcirc$ רו  $\bigcirc$ BENNISON Hanna 20 MF  $\bigcirc$ MF SCHOUGH Olivia 55









	ST	ARTI	NG
ARNOLD Mackenzie	GK	18	8
<b>+ 14'</b> POLKINGHORNE Clare	DF	ч	8
CATLEY Steph	DF	٦	8
FOORD Caitlin	FW	9	8
FOWLER Mary	FW	11	8
HUNT Clare	DF	15	8
<b>60'</b> RASO Hayley	FW	16	8
🖡 60' 📙 45' GORRY Katrina	MF	19	$\bigcirc$
(C) KERR Sam	FW	50	$^{\circ}$
<b>+ 14'</b> CARPENTER Ellie	DF	21	$^{\odot}$
COONEY-CROSS Kyra	MF	53	8

#### SUBSTITUTES

	V	VILLIAMS L <u>u</u>	Jdia	GK	1	8
		MICAH Tea	gan	GK	12	8
17	<b>Ч</b> N		ney	DF	5	8
		LUIK	Ai∨i	DF	З	8
1	60'	VINE Cort	nee	FW	5	8
	١	VHEELER CI	are	MF	6	8
	<b>† ר</b> Ч'	CHIDIAC F	lex	MF	8	8
<b>60'</b>	VAN		nily	MF	10	0
	Y	ALLOP Tam	eka	MF	13	0
	KE	NNEDY Ala	nna	DF	14	8
		SIMON K	yah	FW	רו	0
	GR	RANT Charlo	otte	DF	55	8

19 August 2023 - Lang Park - 18:00

## Match Summary – Key Statistics

Sweden





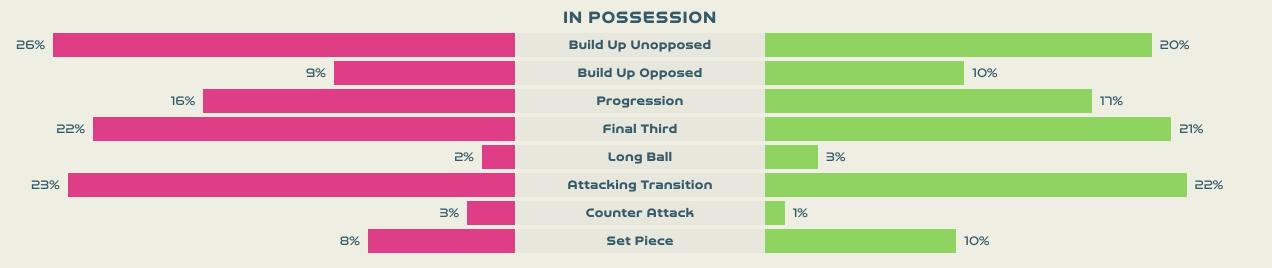
Total44.8%15.5%39.7%Total2GoalsO11 (5)Attempts at Goal (On Target)13 (5)443 (340)Total Passes (Complete)365 (263)71 %Pass Completion %72 %75Completed Line Breaks84	
11 (5)Attempts at Goal (On Target)13 (5)443 (340)Total Passes (Complete)366 (263)77 %Pass Completion %72 %75Completed Line Breaks84	
ЧЧЗ (ЗЧО)Total Passes (Complete)Збб (263)17 %Pass Completion %12 %15Completed Line Breaks84	
Pass Completion %   72 %     75   Completed Line Breaks   84	
Completed Line Breaks 84	
Defensive Line Breaks   Defensive Line Breaks	
Receptions in the Final Third	
Crosses 23	
Ball Progressions	
223 (85)       Defensive Pressures Applied (Direct Pressures)       222 (66)	
98   Forced Turnovers   83	
98 Second Balls 101	
110.9 km Total Distance Covered 109.9 km	
Y.2 km     Zone Y – Low Speed Sprinting: 19–23km/h     Y.9 km	

19 August 2023 - Lang Park - 18:00

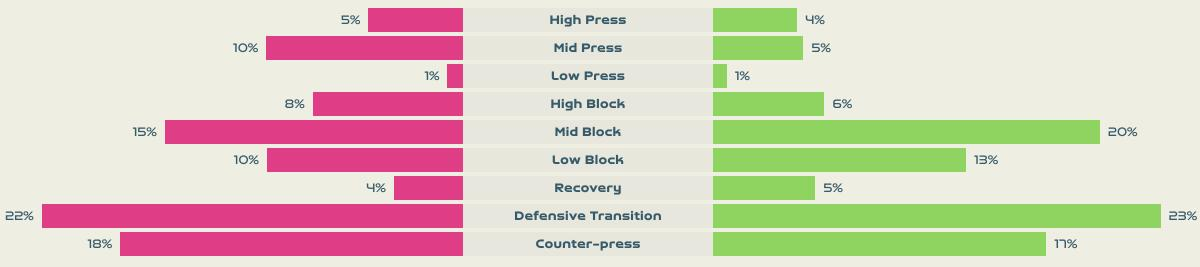
Sweden

## Phases of Play





**OUT OF POSSESSION** 





•

#### 

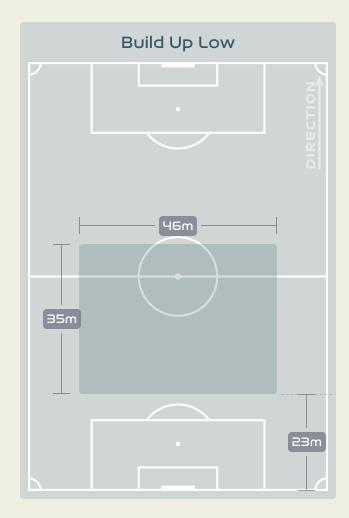
## **IN POSSESSION**

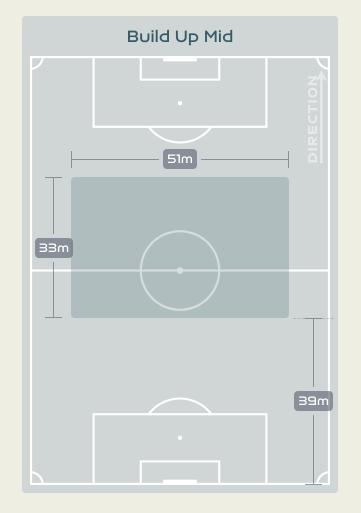


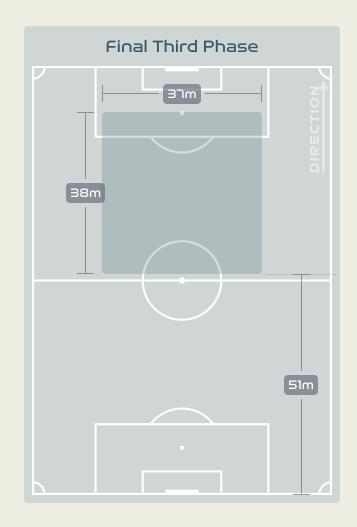


## In Possession Line Height & Team Length



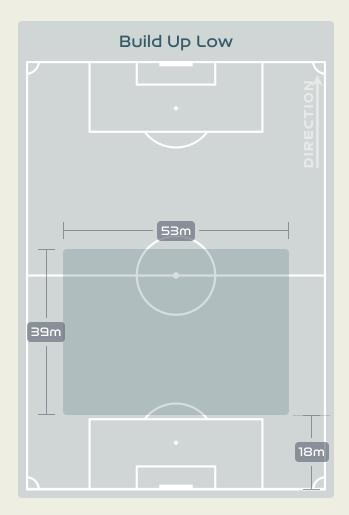


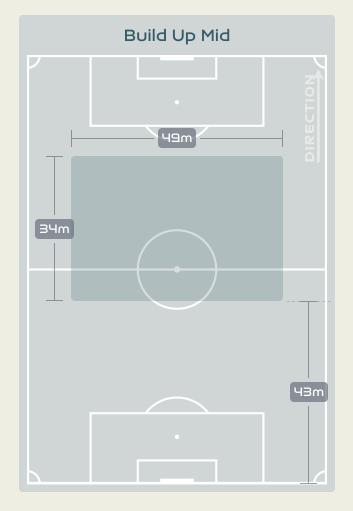


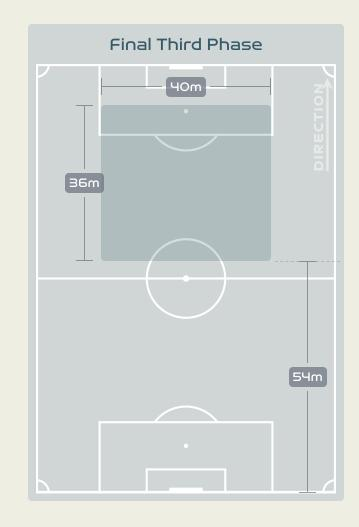


## In Possession Line Height & Team Length





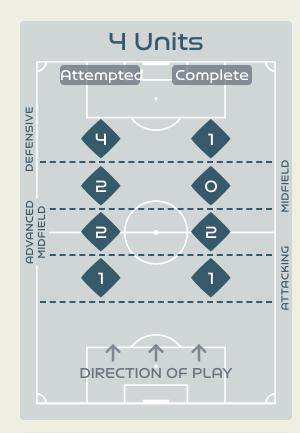




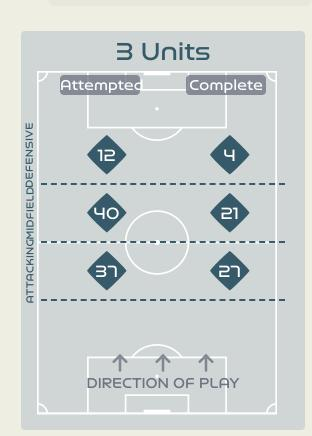
19 August 2023 - Lang Park - 18:00

### Line Breaks

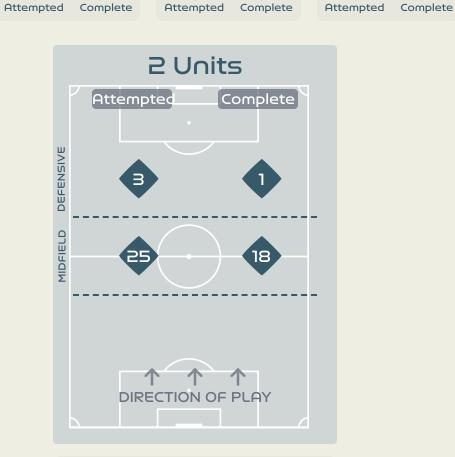




Attempted Line Breaks	9
Inside Shape	8
Outside Shape	ר



Attempted Line Break	s 89
Inside Shape	63
Outside Shape	56



Λ

Attempted Line Breaks	28
Inside Shape	56
Outside Shape	5

19 August 2023 - Lang Park - 18:00

### Line Breaks



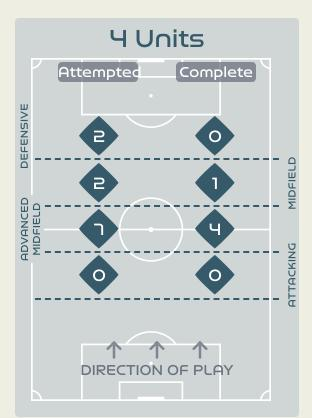




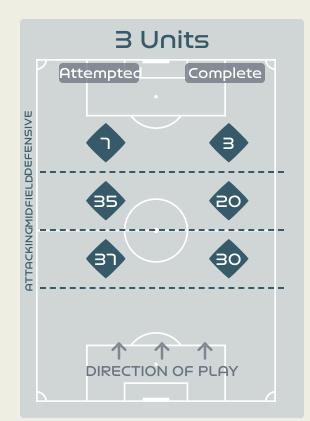
Λ

35

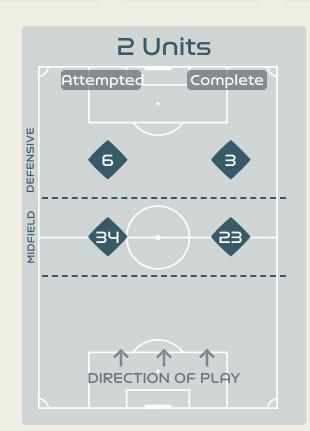
**2** 



Attempted Line Breaks 1	<u>ר</u>
Inside Shape	8
Outside Shape	З



Attempted Line Breaks	פר
Inside Shape	46
Outside Shape	33



Attempted Line Breaks	40
Inside Shape	29
Outside Shape	בב

## Line Breaks



						4 Units				3 Units			Jnits	Direction			Distribution Type		
#	Player	Line Breaks Attempted	Line Breaks Completed	Line Break Completion %	Attacking Line	Attacking Midfield Line	Midfield Line	Defensive Line	Attacking Line	Midfield Line	Defensive Line	Midfield Line	Defensive Line	Through	Around	Over	Pass	Cross	Ball Progression
1	MUSOVIC Zecira	11	3	27%					4	4		3				11	11		
2	ANDERSSON Jonna	14	8	57%					7	4	1	1	1		5	9	13	1	
6	ERIKSSON Magdalena	19	12	63%					8	10		1		2	5	12	19		
9	ASLLANI Kosovare	8	4	50%						4	2	1	1	3	2	3	7		1
11	BLACKSTENIUS Stina	2	1	50%			1				1			1	1		2		
13	ILESTEDT Amanda	4	3	75%					3			1		1		3	4		
14	BJORN Nathalie	20	16	80%	1				10	3		6		10	4	6	20		
16	ANGELDAL Filippa	18	8	44%		1	1	4	1	5	3	2	1	6	4	8	18		
18	ROLFO Fridolina	10	8	80%					1	4	2	3		3	3	4	10		
19	KANERYD Johanna	7	3	42%					2	3	1	1		3	3	1	7		
23	RUBENSSON Elin	12	8	66%					1	3	2	6		7	2	3	11	1	
3	SEMBRANT Linda																		
8	HURTIG Lina	1	1	100%		1									1		1		
15	BLOMQVIST Rebecka																		

## Line Breaks



						4 U	nits		3 Units			2 Units		Direction			Distribution Type		
#	Player	Line Breaks Attempted	Line Breaks Completed	Line Break Completion %	Attacking Line	Attacking Midfield Line	Midfield Line	Defensive Line	Attacking Line	Midfield Line	Defensive Line	Midfield Line	Defensive Line	Through	Around	Over	Pass	Cross	Ball Progression
18	ARNOLD Mackenzie	15	9	60%			1		9	3		2				15	15		
4	POLKINGHORNE Clare	10	7	70%					7	2		1		3	4	3	9		1
7	CATLEY Steph	24	16	66%		5			5	7	1	5	1	1	7	16	22	2	
9	FOORD Caitlin	7	4	57%						2	1	3	1	2	3	2	5	2	
11	FOWLER Mary	7	6	85%		1				3		3		3	2	2	7		
15	HUNT Clare	5								3		2				5	5		
16	RASO Hayley	2	1	50%						1			1		2		1		1
19	GORRY Katrina	7	6	85%					1	1		4	1	5	2		5		2
20	KERR Sam	8	4	50%						5	3			1	2	5	8		
21	CARPENTER Ellie	15	13	86%		1			9	2		2	1	1	10	4	15		
23	COONEY-CROSS Kyra	13	9	69%				1	3	1	1	6	1	3	2	8	10	2	1
2	NEVIN Courtney	4	3	75%					2			2			2	2	4		
5	VINE Cortnee	6	3	50%				1	1	1	1	2		1	1	4	6		
8	CHIDIAC Alex	1										1			1		1		
10	VAN EGMOND Emily	6	3	50%			1			4		1				6	6		

## **Passing Networks**



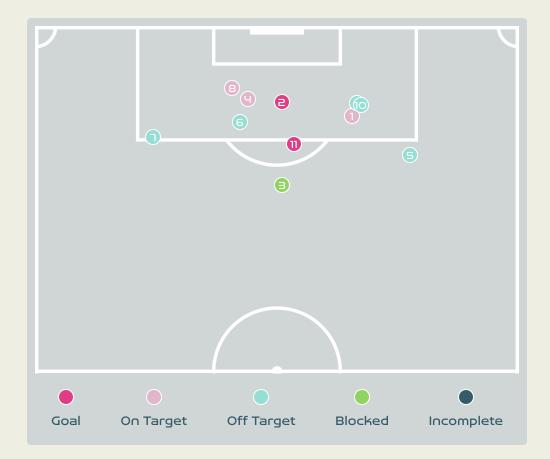
#	Passes From $\downarrow \downarrow$ to $ ightarrow$	MUSOVIC	ANDERSSON	ERIKSSON		BLACKSTENIUS	ILESTEDT	BJORN	ANGELDAL	ROLFO	KANERYD	RUBENSSON	SEMBRANT	HURTIG Lina	BLOMQVIST	Top 5	Player to Player Passers			
		Zecira	Jonna	Magdalena	Kosovare	Stina	Amanda	Nathalie	Filippa	Fridolina	Johanna	Elin	Linda		Rebecka	Player	Passed To	% of Total Team Passes		
1	MUSOVIC Zecira		0	4				1		1						ILESTEDT	ERIKSSON	5.9%		
2	ANDERSSON Jonna	1		9	1	1				5		6			1	Amanda	Magdalena	5.9%		
6	ERIKSSON Magdalena	2	9		0	2	15	1	4	5		2		1		ERIKSSON Magdalena	ILESTEDT Amanda	4.9%		
9	ASLLANI Kosovare		1	0		4	2	6	3	5	3					ROLFO	ANDERSSON Jonna	4.6%		
11	BLACKSTENIUS Stina		2	1	2				2	4	1	2				Fridolina				
13	ILESTEDT Amanda		1	18		0		9	1		3					ANGELDAL Filippa	BJORN Nathalie	3.9%		
14	BJORN Nathalie				5		9		10	1	4	6			1	KANERYD	ANGELDAL Filippa	3.6%		
16	ANGELDAL Filippa		1	2	6	3	1	12		1	5	2		1		Johanna		3.0%		
18	ROLFO Fridolina		14	5	5			2	3		2	3		1	1					
19	KANERYD Johanna					2		5	11	2		2	0		2					
23	RUBENSSON Elin		3	4	2	1	4	3	2	4	4		0	1						
3	SEMBRANT Linda											0								
8	HURTIG Lina		2						1				0		0					
15	BLOMQVIST Rebecka		1							1	1			0						

## **Passing Networks**



#	Passes From $\downarrow$ to $\rightarrow$		POLKINGHORNE		FOORD	FOWLER	HUNT	RASO	GORRY		CARPENTER	COONEY- CROSS		VINE	CHIDIAC	VAN EGMOND	Top 5 Player to Player Passers		
#		Mackenzie	Clare	Steph	Caitlin	Mary	Clare	Hayley	Katrina	Sam	Ellie	Kyra	Courtney	Cortnee	Alex	Emily	Player	Passed To	% of Total
18	ARNOLD Mackenzie		1	2	3	3	1	2	1	1	3		2			1	Player	Passeu 10	Team Passes
4	POLKINGHORNE Clare	3		5	0		2	1	8		1	1					HUNT Clare	POLKINGHORNE Clare	4.9%
7	CATLEY Steph		2		3	3		2	2	3	1	5				1	POLKINGHORNE		
9	FOORD Caitlin			7		0			1	1	2	1					Clare	GORRY Katrina	3.5%
11	FOWLER Mary			2	3		0	2	1	2		2					FOORD Caitlin	CATLEY Steph	3.1%
15	HUNT Clare	3	11	1		0		0	2		5	2		2	1		GORRY Katrina	CARPENTER Ellie	2.7%
16	RASO Hayley		1	1	1		0		2	1	2							COONEY-	
19	GORRY Katrina	2	3		1	2	3	2		1	6	6					GORRY Katrina	CROSS Kyra	2.7%
20	KERR Sam			2	6	1		1	1		0	1		1					
21	CARPENTER Ellie					2	4	5	4	1		0	0	3		3			
23	COONEY-CROSS Kyra		5		1	2	4	2	2	2	0		1						
2	NEVIN Courtney				1	1				1		1		0					
5	VINE Cortnee					1	1				1				1	1			
8	CHIDIAC Alex													2		1			
10	VAN EGMOND Emily		1	3						1	2	3		1	1				



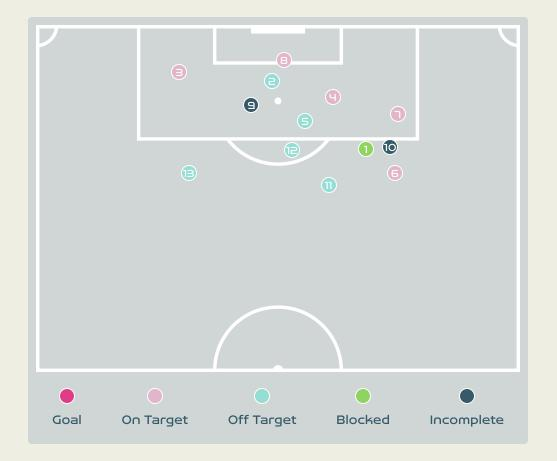






Time	Player	Outcome	Body Part	Delivery Type
0	11 BLACKSTENIUS Stina	On Target - Saved	Right Foot	Pass
29	18 ROLFO Fridolina	On Target - Goal	Left Foot	Penalty
34	9 ASLLANI Kosovare	Incomplete - Blocked	Right Foot	Pass
39	9 ASLLANI Kosovare	On Target - Saved	Right Foot	Cross
40	16 ANGELDAL Filippa	Off Target	Right Foot	Pass
42	18 ROLFO Fridolina	Off Target	Right Foot	Pass
45	18 ROLFO Fridolina	Off Target	Left Foot	Loose Ball
46	16 ANGELDAL Filippa	On Target - Saved	Right Foot	Loose Ball
47	11 BLACKSTENIUS Stina	Off Target	Right Foot	Pass
51	9 ASLLANI Kosovare	Deflected Off Target - Defensive Event	Right Foot	Pass
61	9 ASLLANI Kosovare	On Target - Goal	Right Foot	Pass



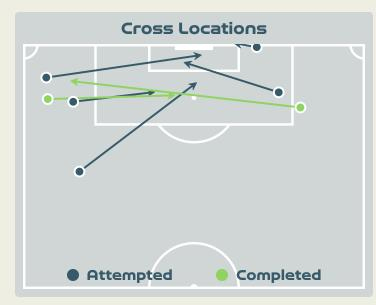






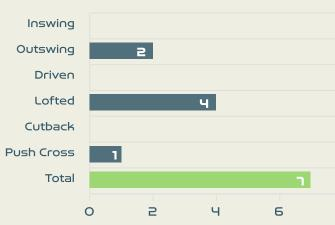
Time	Player	Outcome	Body Part	Delivery Type
16	16 RASO Hayley	Incomplete - Blocked	Right Foot	Other
18	4 POLKINGHORNE Clare	Off Target	Head	Corner
22	16 RASO Hayley	On Target - Saved	Right Foot	Cross
32	20KERR Sam	On Target - Saved	Right Foot	Pass
32	19 GORRY Katrina	Off Target	Head	Pass
44	23 COONEY-CROSS Kyra	On Target - Saved	Right Foot	Loose Ball
50	20KERR Sam	On Target - Saved	Right Foot	Pass
69	4 POLKINGHORNE Clare	On Target - Saved	Right Foot	Pass
74	11 FOWLER Mary	Incomplete - Player On Ball Error	Lower Body	Cross
91	23 COONEY-CROSS Kyra	Incomplete - Player On Ball Error	Right Foot	Loose Ball
91	10 VAN EGMOND Emily	Off Target	Right Foot	Loose Ball
91	5 VINE Cortnee	Off Target	Right Foot	Loose Ball
96	9 FOORD Caitlin	Off Target	Right Foot	Loose Ball

## Crosses (Open Play)





#### **Delivery Type**



Attempted	Completed
٦	2

**Most Crosses Attempted** 



LEFT BACK

2 ANDERSSON Jonna 6 ERIKSSON Magdalena 9 ASLLANI Kosovare 11 BLACKSTENIUS Stina 13 ILESTEDT Amanda 8

#

Player

1 MUSOVIC Zecira

14	BJORN Nathalie			
16	ANGELDAL Filippa			
18	ROLFO Fridolina			
19	KANERYD Johanna			
23	RUBENSSON Elin		1	
3	SEMBRANT Linda			
8	HURTIG Lina			
15	BLOMQVIST Rebecka		1	



Inswing Outswing Driven Lofted Cutback

2

2

Push

1

Total

3

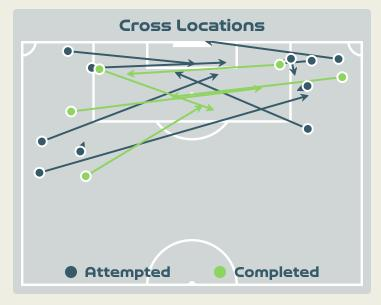
2

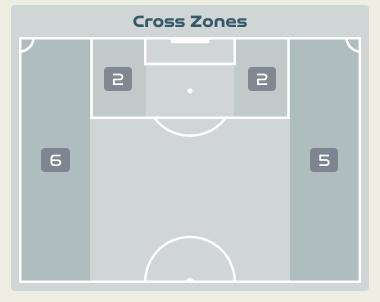
1

1

Cross Attempted

## Crosses (Open Play)





#### Delivery Type



Attempted Completed

Most Crosses Attempted





#	Player	Inswing	Outswing	Driven	Lofted	Cutback	Push Cross	Total Attempted
18	ARNOLD Mackenzie							
4	POLKINGHORNE Clare							
7	CATLEY Steph		1		1		1	3
9	FOORD Caitlin	1	1		2			4
11	FOWLER Mary		1					1
15	HUNT Clare							
16	RASO Hayley				1		1	2
19	GORRY Katrina						1	1
20	KERR Sam							
21	CARPENTER Ellie				3			3
23	COONEY-CROSS Kyra							
2	NEVIN Courtney							
5	VINE Cortnee		1					1
8	CHIDIAC Alex							
10	VAN EGMOND Emily							

## **Offering to Receive**

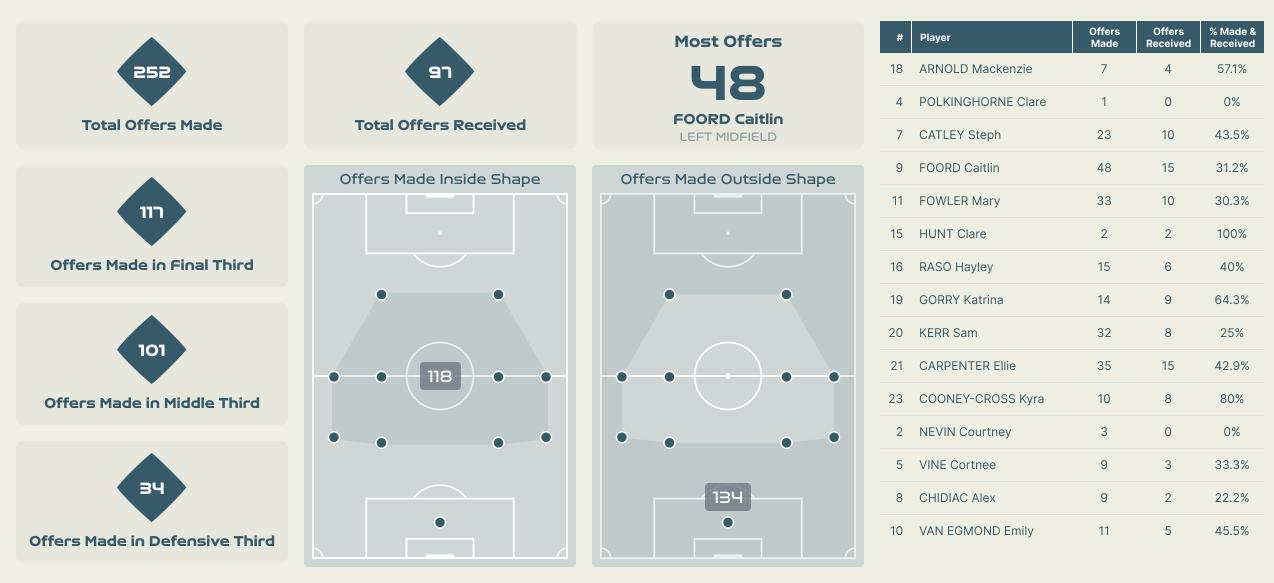




#	Player	Offers Made	Offers Received	% Made & Received
1	MUSOVIC Zecira	6	2	33.3%
2	ANDERSSON Jonna	34	12	35.3%
6	ERIKSSON Magdalena	17	10	58.8%
9	ASLLANI Kosovare	38	22	57.9%
11	BLACKSTENIUS Stina	27	6	22.2%
13	ILESTEDT Amanda	3	1	33.3%
14	BJORN Nathalie	24	13	54.2%
16	ANGELDAL Filippa	44	15	34.1%
18	ROLFO Fridolina	47	23	48.9%
19	KANERYD Johanna	67	18	26.9%
23	RUBENSSON Elin	53	11	20.8%
3	SEMBRANT Linda	0	0	0%
8	HURTIG Lina	4	1	25%
15	BLOMQVIST Rebecka	19	6	31.6%

## Offering to Receive





### **Movement to Receive**

-12

38

29



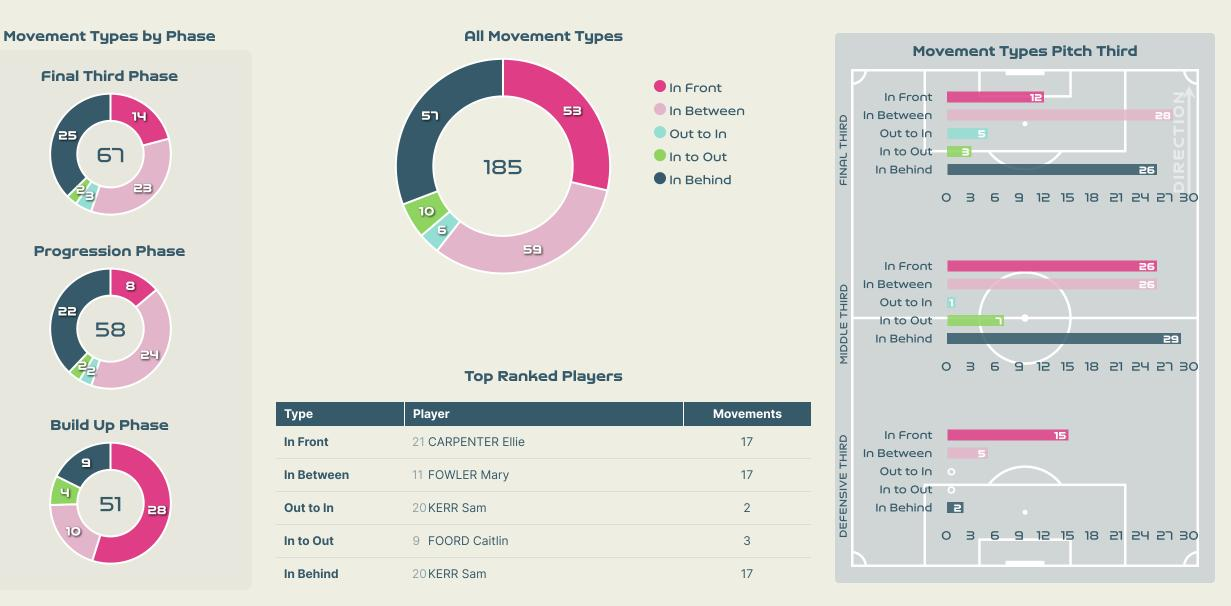
**Movement Types by Phase** All Movement Types **Movement Types Pitch Third Final Third Phase** In Front 16 In Between 83 20 In Between FINAL THIRD 103 Out to In Out to In In to Out 102 In to Out 293 In Behind 38 In Behind ר 14 21 28 35 41 48 55 62 69 0 19 14 **Progression Phase** שר In Front 68 In Between MIDDLE THIRD 15 Out to In In to Out פר In Behind 42 0 1 14 21 28 35 41 48 55 62 69 **Top Ranked Players** Player Туре Movements **Build Up Phase** In Front 19 DEFENSIVE THIRD In Front 23 RUBENSSON Elin 34 In Between 51 Out to In O In Between 23 RUBENSSON Elin 17 In to Out 109 54 Out to In 18 ROLFO Fridolina 5 In Behind 🖪 ר 14 21 28 35 41 48 55 62 69 0 In to Out 18 ROLFO Fridolina 5 In Behind 11 BLACKSTENIUS Stina 22

### **Movement to Receive**

25

22







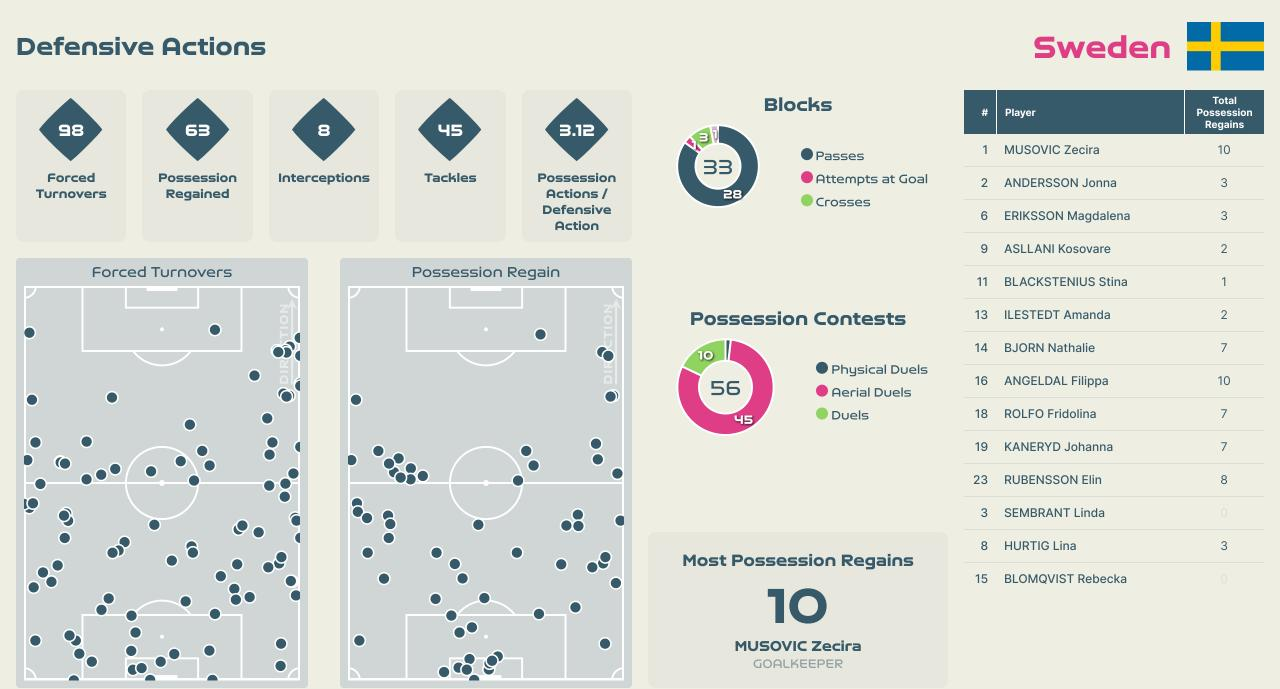
•

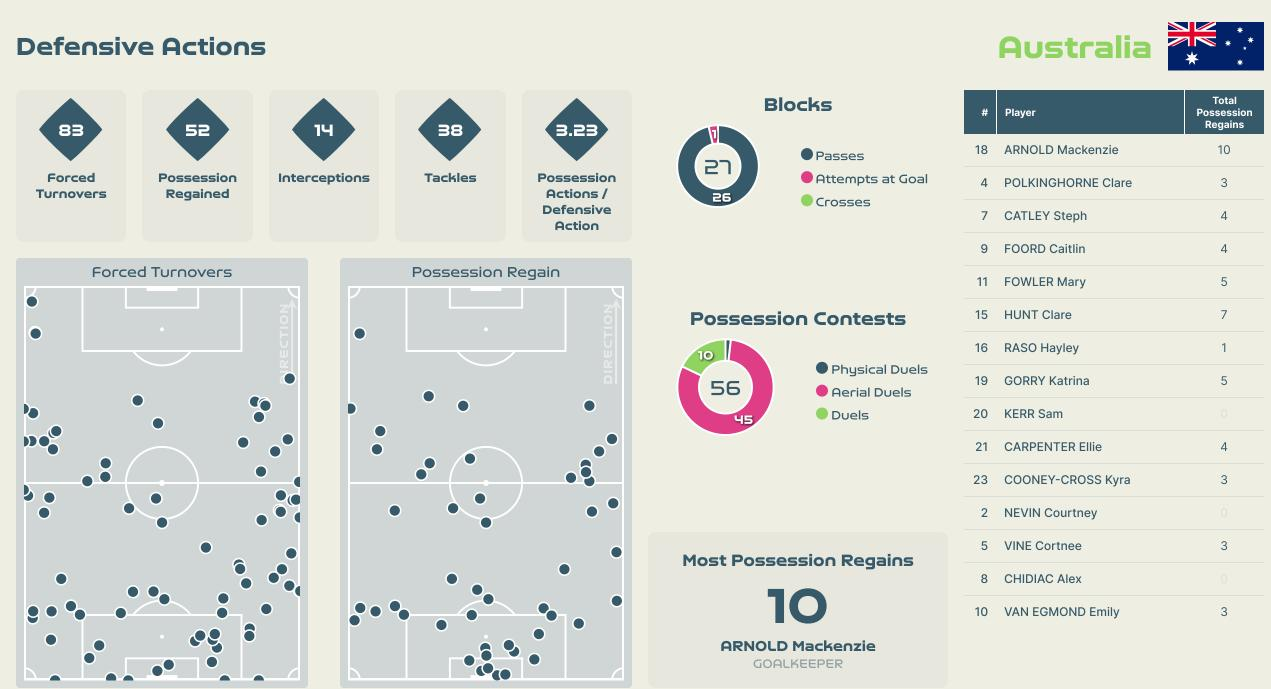
#### 

## **OUT OF POSSESSION**



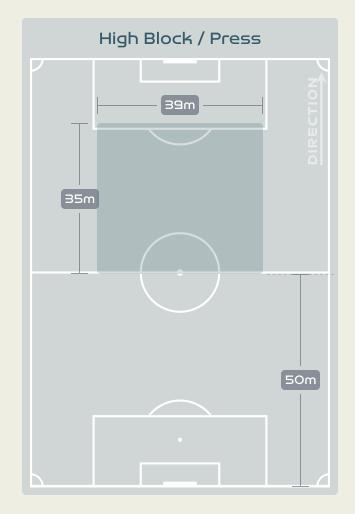
· · · · · · · · 📥 · · · · · ·

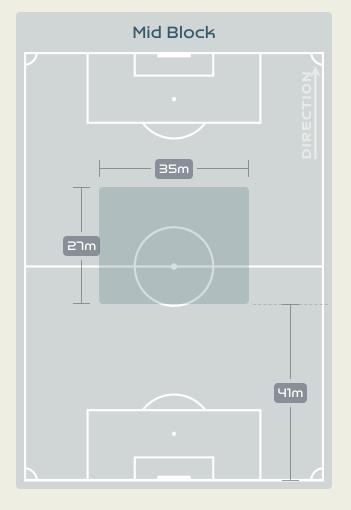


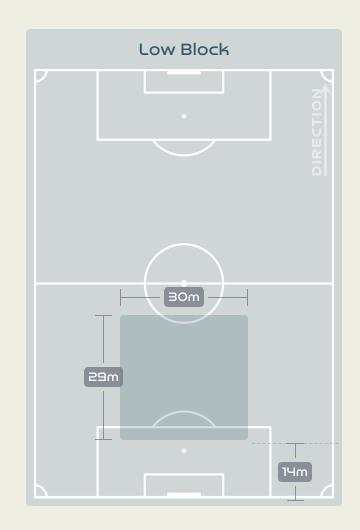


## Defensive Line Height & Team Length



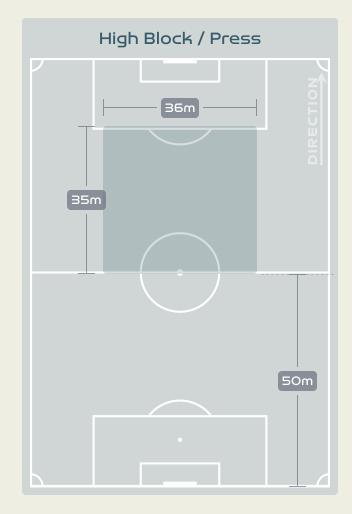


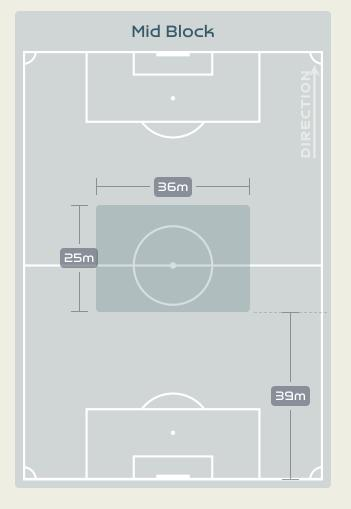


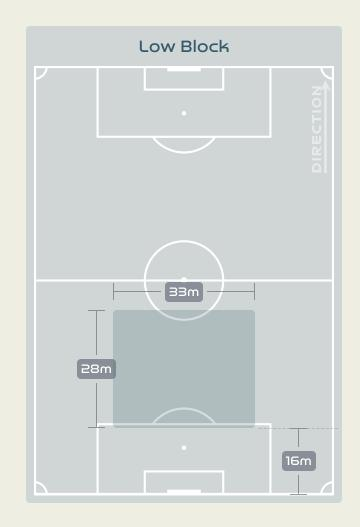


## Defensive Line Height & Team Length



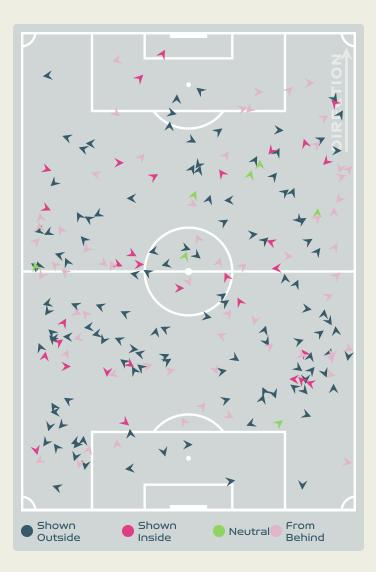


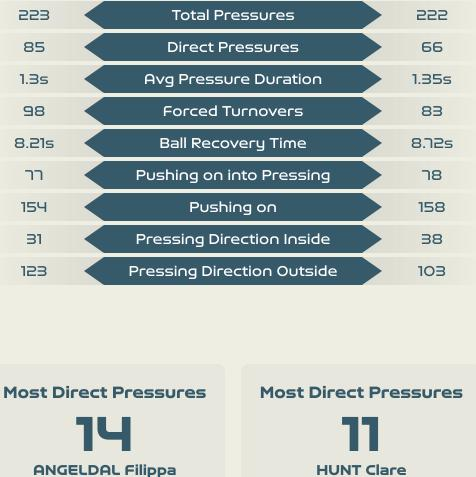




## **Defensive Pressure**

Sweden





DEFENSIVE MIDFIELD CENTRE

RIGHT

HUNT Clare RIGHT CENTRE BACK



Australia



•

#### 

## GOALKEEPING



· · · • • • • 🛉 • • • • • • •

## **Goalkeeping Involvement**

Sweden





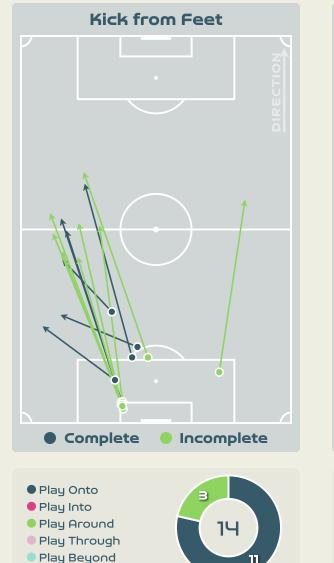




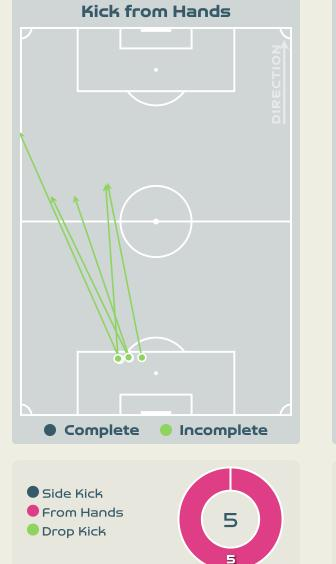


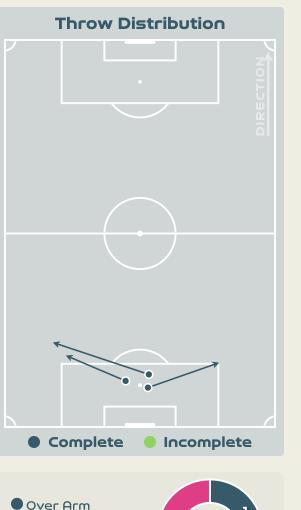
## **Goalkeeping Distribution**





• Other



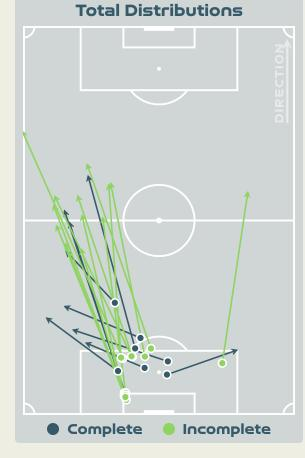


З

Under Arm

Side Arm

Chest

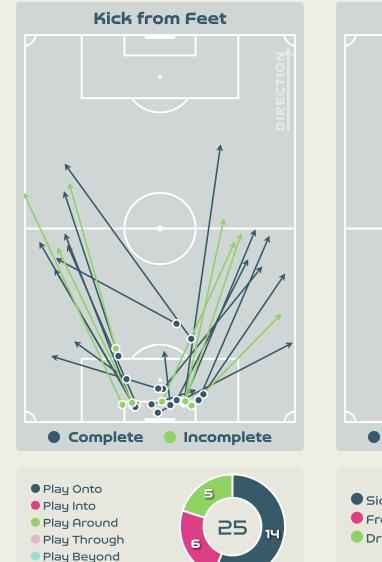




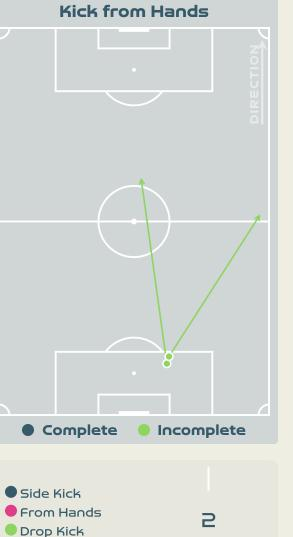
## **Goalkeeping Distribution**

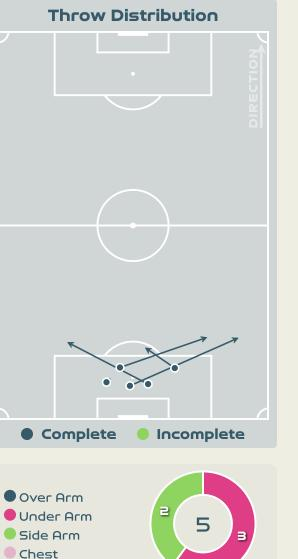


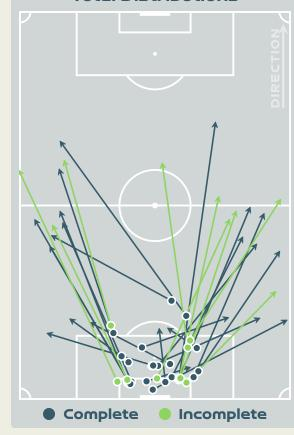
Total Distributions



• Other



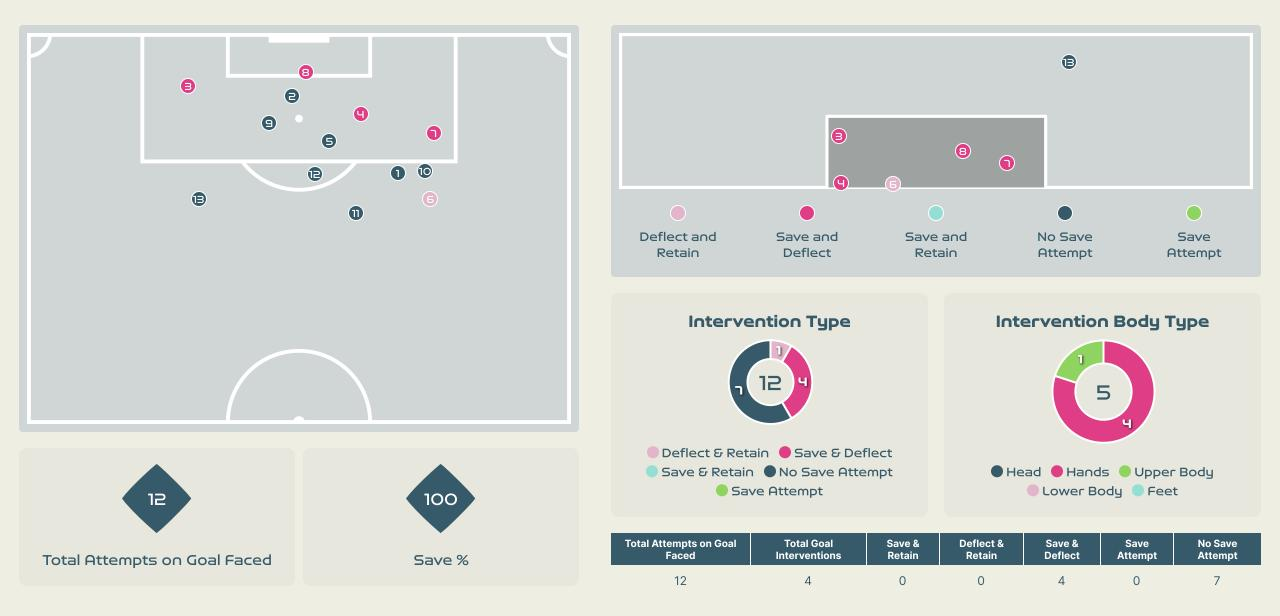






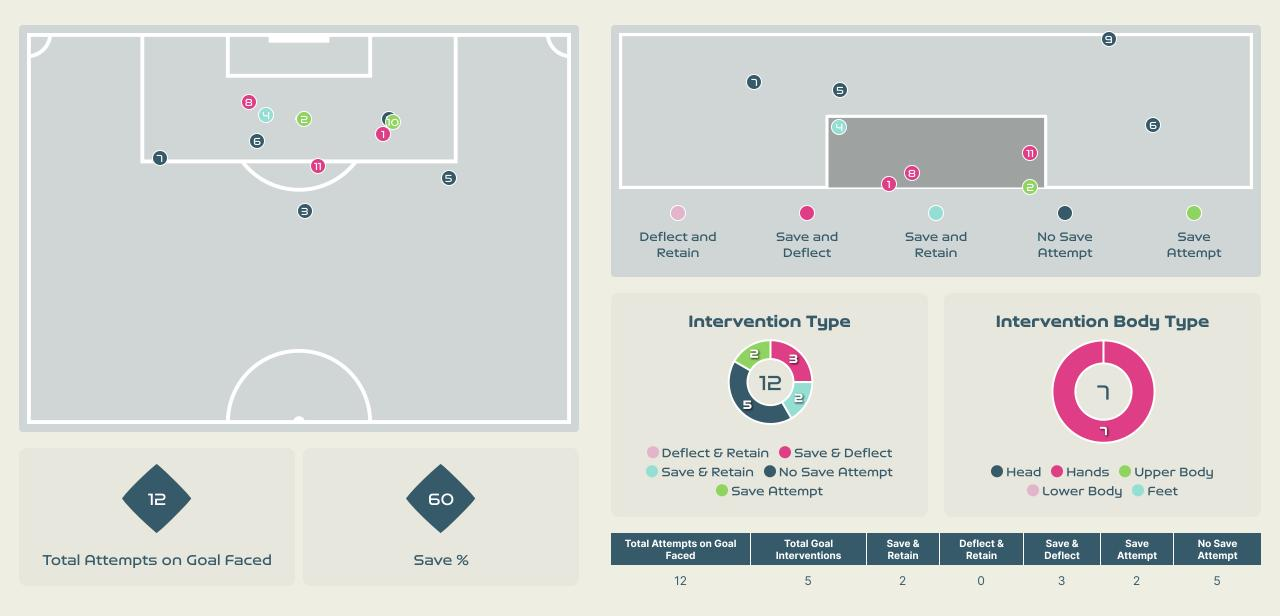
## **Goal Prevention**





## **Goal Prevention**





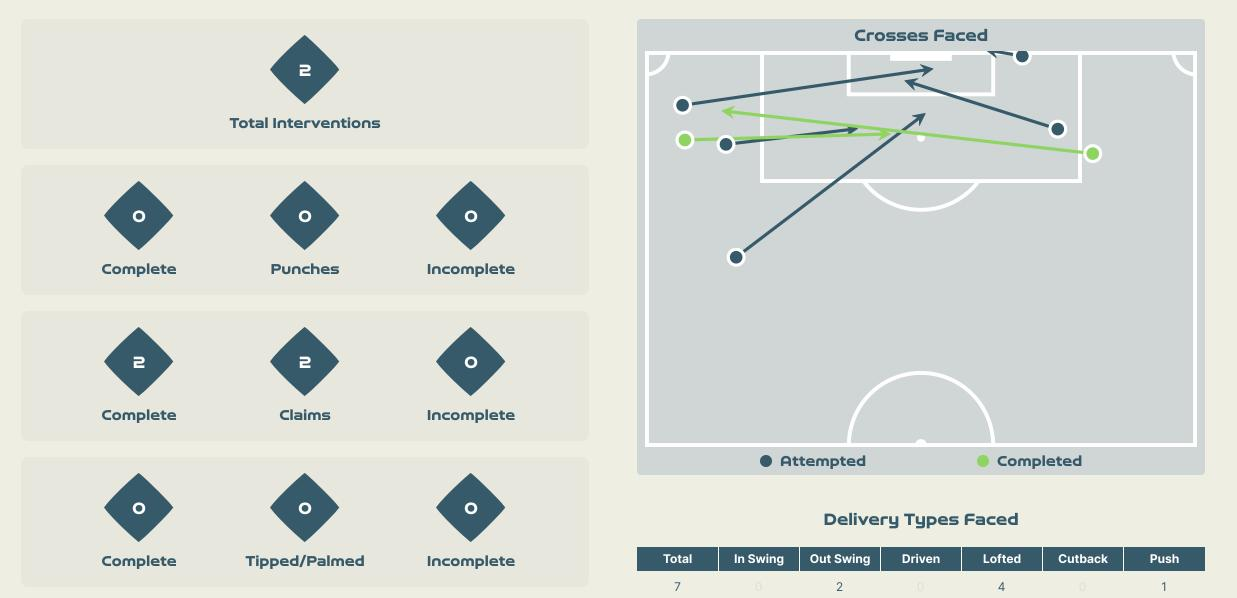
## **Aerial Control**





### **Aerial Control**









## SET PLAYS





## Set Plays - Corners



			irst Contact	Delivery Type	From Left Side	From Right Side	Total
ГЕ				Direct to Area	0	0	0
Total Set I	Plays			Short			
8 Total Free Kicks	1 Total Penalties			Edge of Penalty Area			
•	28	• Sweden	Australia	Delivery Style		<b>Total</b> 0	
Total Corners	Total Throw Ins			Outswing			
				Driven			
Free Kic	sks						
Туре	Total	First Contacts on	Sweden Crosses				
Direct	7						
Direct (on target)		0	0				
Direct (off target)	ect (off target)			To	p 5 Player First	Contacts	
Indirect	1	By Sweden	By Australia	Player		Team	Total

## Set Plays - Corners

Direct

Indirect

Direct (on target)

Direct (off target)



		Corners – First Contact	Delivery Type	From Left Side	From Right Side	Total
59		R	Direct to Area	1	2	3
Total Se	t Plays	R	Short			
			Edge of Penalty Area			
19	•					
Total Free Kicks	Total Penalties					
			Delivery Style			Total
			Inswing			1
З	ЭЛ	Australia     Sweden	Outswing			
Total Corners	Total Throw Ins		Driven			
Free K	licks					
Туре	Total	First Contacts on Australia Crosses				

#### First Contacts on Australia Crosses



18

1



By Sweden

Top 5 Player Fi	Top 5 Player First Contacts											
Player	Team	Total										
POLKINGHORNE Clare	Australia	1										
ERIKSSON Magdalena	Sweden	1										



#### · · · • • • • 🐥 • • • • • • • •

# INDIVIDUAL DATA IN POSSESSION



· · · · · · · · 📥 · · · · · · ·

## In Possession - Distributions



#	Player	Passes Attempted	Passes Completed	Pass Completion %	Switches of Play	Crosses Attempted	Crosses Completed	Line Breaks Attempted	Line Breaks Completed	Line Break Completion %	Ball Progressions	Take Ons	Step Ins	Attempts at Goal	Goals
1	MUSOVIC Zecira	22	9	41%	0	0	0	11	3	27%	0	0	0	0	0
2	ANDERSSON Jonna	48	35	73%		3	1	14	8	57%					
6	ERIKSSON Magdalena	55	42	76%				19	12	63%					
9	ASLLANI Kosovare	33	24	73%				8	4	50%	3	3		4	1
11	BLACKSTENIUS Stina	16	14	88%		2	1	2	1	50%	1	1		2	
13	ILESTEDT Amanda	36	33	92%				4	3	75%					
14	BJORN Nathalie	59	50	85%				20	16	80%					
16	ANGELDAL Filippa	51	35	69%				18	8	44%	1	1		2	
18	ROLFO Fridolina	44	36	82%				10	8	80%	2	2		3	1
19	KANERYD Johanna	35	28	80%				7	3	42%	7	4	3		
23	RUBENSSON Elin	33	28	85%		1		12	8	66%	2	1	1		
3	SEMBRANT Linda														
8	HURTIG Lina	5	3	60%				1	1	100%	1	1			
15	BLOMQVIST Rebecka	6	3	50%		1									

## In Possession - Offers & Receptions



		Offer movement types							
# Player	Total Offers	In Front	In Between	Out to In	In to Out	In Behind	No Movement	Offers Received	
1 MUSOVIC Zecira	6						6	2	
2 ANDERSSON Jonna	34	9	2			5	18	12	
6 ERIKSSON Magdalena	17	2					15	10	
9 ASLLANI Kosovare	38	7	15	3	4	7	2	22	
11 BLACKSTENIUS Stina	27		2	1	1	22	1	6	
13 ILESTEDT Amanda	3						3	1	
14 BJORN Nathalie	24	15			1		8	13	
16 ANGELDAL Filippa	44	22	12	1	4	2	3	15	
18 ROLFO Fridolina	47	8	12	5	5	10	7	23	
19 KANERYD Johanna	67	6	8	4	3	22	24	18	
23 RUBENSSON Elin	53	34	17				2	11	
3 SEMBRANT Linda									
8 HURTIG Lina	4		1			3		1	
15 BLOMQVIST Rebecka	19		5		1	12	1	6	

## In Possession - Distributions



#	Player	Passes Attempted	Passes Completed	Pass Completion %	Switches of Play	Crosses Attempted	Crosses Completed	Line Breaks Attempted	Line Breaks Completed	Line Break Completion %	Ball Progressions	Take Ons	Step Ins	Attempts at Goal	Goals
18	ARNOLD Mackenzie	32	23	72%	0	0	0	15	9	60%	0	0	0	0	0
4	POLKINGHORNE Clare	28	22	79%				10	7	70%	1		1	2	
7	CATLEY Steph	51	37	73%	1	8	3	24	16	66%					
9	FOORD Caitlin	23	15	65%	1	4	1	7	4	57%				1	
11	FOWLER Mary	19	12	63%		1		7	6	85%				1	
15	HUNT Clare	34	28	82%	1			5							
16	RASO Hayley	11	8	73%		2		2	1	50%	1	1		2	
19	GORRY Katrina	29	26	90%		1		7	6	85%	3	1	2	1	
20	KERR Sam	23	14	61%	1			8	4	50%				2	
21	CARPENTER Ellie	36	28	78%		3	1	15	13	86%	1		1		
23	COONEY-CROSS Kyra	31	21	68%	1	3	1	13	9	69%	4	1	3	2	
2	NEVIN Courtney	7	4	57%				4	3	75%					
5	VINE Cortnee	13	8	62%		1	1	6	3	50%	1		1	1	
8	CHIDIAC Alex	6	4	67%				1							
10	VAN EGMOND Emily	23	13	57%	1			6	3	50%				1	

## In Possession - Offers & Receptions



		Offer movement types								
# Player	Total Offers	In Front	In Between	Out to In	In to Out	In Behind	No Movement	Offers Received		
18 ARNOLD Mackenzie	7	0	0	0	0	0	7	4		
4 POLKINGHORNE Clare	1						1			
7 CATLEY Steph	23	6	2		1	6	8	10		
9 FOORD Caitlin	48	3	7	1	3	11	23	15		
11 FOWLER Mary	33	7	17	1	3	3	2	10		
15 HUNT Clare	2	1					1	2		
16 RASO Hayley	15		1			8	6	6		
19 GORRY Katrina	14	7	7					9		
20 KERR Sam	32		10	2		17	3	8		
21 CARPENTER Ellie	35	17	7	1	1	2	7	15		
23 COONEY-CROSS Kyra	10	8					2	8		
2 NEVIN Courtney	3						3			
5 VINE Cortnee	9	1		1		5	2	3		
8 CHIDIAC Alex	9	1	3			4	1	2		
10 VAN EGMOND Emily	11	2	5		2	1	1	5		



#### · · · • • • • 🐳 • • • • • • • •

# INDIVIDUAL DATA OUT OF POSSESSION



· · · · · · · · 📥 · · · · · ·

## **Out of Possession**



#	Player	Tackles Made / Won	Blocks	Interceptions	Pressing Direct	Pressing Indirect	Duels Won - Aerial	Duels Won - Physical	Possession Contests won	Clearances	Loose Ball Receptions	Pushing On	Pushing On into Pressing	Possession Regains	Possession Interrupted
1	MUSOVIC Zecira	0 / 0	0	0	0	0	0	0	0	0	2	0	0	10	0
2	ANDERSSON Jonna	4 / 0	3		12	9				4	4	27	14	3	4
6	ERIKSSON Magdalena	2 / 1		1	6	8	5		5	8	5	5	4	3	8
9	ASLLANI Kosovare	3 / 1	1	1	12	18				2	5	15	7	2	1
11	BLACKSTENIUS Stina			1	3	7	1		2		3	14	6	1	
13	ILESTEDT Amanda	1/0	4			2	2		3	6	4	4	1	2	9
14	BJORN Nathalie	6/3	6		8	5	3		3	7	8	12	7	7	6
16	ANGELDAL Filippa	12 / 4	4		14	17	1		3	4	14	10	5	10	3
18	ROLFO Fridolina	7 / 5	1		8	30	3		4	2	7	20	10	7	2
19	KANERYD Johanna	2 / 0	6	3	9	18			1	1	14	26	11	7	3
23	RUBENSSON Elin	7/3	8	2	11	10	1		1	7	12	10	5	8	11
3	SEMBRANT Linda					1				1					1
8	HURTIG Lina	1 / 1				5	3		3	4	3	5	3	3	2
15	BLOMQVIST Rebecka				2	8					2	6	4		

## **Out of Possession**



#	Player	Tackles Made / Won	Blocks	Interceptions	Pressing Direct	Pressing Indirect	Duels Won - Aerial	Duels Won - Physical	Possession Contests won	Clearances	Loose Ball Receptions	Pushing On	Pushing On into Pressing	Possession Regains	Possession Interrupted
18	ARNOLD Mackenzie									1	3			10	
4	POLKINGHORNE Clare	3 / 1	3		3	3	3		3	6	4	6	2	3	5
7	CATLEY Steph	4 / 1	3		6	5	1		1	3	10	18	3	4	4
9	FOORD Caitlin	4 / 2	4		7	26	3		3		4	36	23	4	2
11	FOWLER Mary	7/2	2		9	30	1		1	2	4	17	9	5	3
15	HUNT Clare	2 / 0	1	5	11	3	4		4	4	7	4	1	7	7
16	RASO Hayley		2		2	13					3	22	11	1	
19	GORRY Katrina	9/2	4	4	10	13			1	1	8	14	7	5	7
20	KERR Sam					19	4		4		4	14	8		
21	CARPENTER Ellie	1/0	5	3	3	10	3		4	1	8	9	6	4	4
23	COONEY-CROSS Kyra	3 / 0	1		7	15	3	1	5	2	15	5	2	3	3
2	NEVIN Courtney	1/0			2	2					2	1	1		
5	VINE Cortnee	2 / 1	1	2	5	5	1		1		2	3	2	3	
8	CHIDIAC Alex	2 / 0			1	6					1	6	3		2
10	VAN EGMOND Emily		2			6	2		3		9	3		3	1



#### · · · • • • • 🔹 🔹 • • • • • • •

# INDIVIDUAL DATA PHYSICAL



· · · · · · · · 📥 · · · · · ·

## **Physical Data**



#	Player	Total Distance (m)	Zone 1: 0-7 km/h (m)	Zone 2: 7-13km/h (m)	Zone 3: 13-19km/h (m)	Zone 4: 19-23km/h (m)	Zone 5: 23+ km/h (m)	High Speed Runs (Zone 4)	Sprints (Zone 5)	Top Speed (km/h)
1	MUSOVIC Zecira	4518.9	3669.8	661.6	187.5					18.7
2	ANDERSSON Jonna	10519.2	3444.0	3958.4	2498.3	431.3	187.2	198.0	35.0	29.0
6	ERIKSSON Magdalena	9059.0	3644.4	3835.6	1406.9	158.5	14.5	122.0	13.0	27.5
9	ASLLANI Kosovare	7968.8	2764.4	2890.3	1910.1	353.0	51.8	138.0	29.0	26.2
11	BLACKSTENIUS Stina	7254.0	3064.1	2188.5	1248.4	413.5	339.5	114.0	44.0	29.7
13	ILESTEDT Amanda	9797.0	3644.5	4262.7	1624.3	217.5	48.0	155.0	21.0	26.4
14	BJORN Nathalie	10258.8	3638.8	3762.9	2443.7	286.2	128.2	177.0	25.0	27.8
16	ANGELDAL Filippa	12008.7	3062.2	5025.7	3490.9	374.7	55.2	236.0	35.0	28.0
18	ROLFO Fridolina	11273.7	3866.9	4014.6	2794.8	448.7	149.9	220.0	42.0	30.1
19	KANERYD Johanna	10186.6	3667.2	3196.5	2135.1	678.4	509.3	181.0	64.0	30.1
23	RUBENSSON Elin	10693.6	3830.5	4112.8	2386.8	285.5	79.1	190.0	30.0	29.0
3	SEMBRANT Linda	747.0	290.5	299.5	89.6	67.4		6.0	2.0	21.6
8	HURTIG Lina	3445.8	1028.6	1062.3	1071.6	282.9		76.0	22.0	24.0
15	BLOMQVIST Rebecka	3187.3	1043.5	1032.7	756.0	221.5	133.5	71.0	25.0	28.8

## **Physical Data**



#	Player	Total Distance (m)	Zone 1: 0-7 km/h (m)	Zone 2: 7-13km/h (m)	Zone 3: 13-19km/h (m)	Zone 4: 19-23km/h (m)	Zone 5: 23+ km/h (m)	High Speed Runs (Zone 4)	Sprints (Zone 5)	Top Speed (km/h)
18	ARNOLD Mackenzie	4828.3	3468.2	1144.3	205.2	11.1		29.0	1.0	20.2
4	POLKINGHORNE Clare	7401.8	2852.6	2715.7	1430.0	294.6	108.8	126.0	23.0	27.2
7	CATLEY Steph	10760.8	3555.4	3663.0	2526.6	673.6	342.2	195.0	53.0	29.6
9	FOORD Caitlin	10378.5	3625.2	3973.9	2187.8	446.3	145.3	172.0	38.0	27.8
11	FOWLER Mary	11701.6	3731.6	4588.2	2858.7	434.1	87.8	210.0	33.0	25.2
15	HUNT Clare	9677.4	4041.3	3272.9	1801.9	327.1	234.2	132.0	29.0	28.7
16	RASO Hayley	7097.6	2607.6	2152.0	1687.1	425.1	225.7	134.0	35.0	29.9
19	GORRY Katrina	7339.3	2129.9	2638.5	2190.8	333.9	46.2	146.0	28.0	25.5
20	KERR Sam	9163.6	4140.1	3009.3	1414.9	444.4	154.9	133.0	42.0	29.3
21	CARPENTER Ellie	8130.6	2882.3	2510.7	1922.9	530.9	283.8	151.0	46.0	30.2
23	COONEY-CROSS Kyra	10419.8	3686.5	3860.5	2432.0	359.5	81.3	173.0	33.0	27.1
2	NEVIN Courtney	2359.0	865.3	982.1	401.3	76.4	34.0	30.0	8.0	26.6
5	VINE Cortnee	3875.7	1347.2	1204.2	967.0	190.3	167.0	80.0	22.0	31.0
8	CHIDIAC Alex	2528.6	886.5	802.8	599.8	217.5	22.0	53.0	13.0	25.8
10	VAN EGMOND Emily	4203.3	1319.8	1465.7	1279.5	129.9	8.4	89.0	9.0	24.0



#### 

#### · · · • • • • • 🔹 • • • • • • •